


**KUBOTA TIGHT TAIL SWING COMPACT EXCAVATOR** 

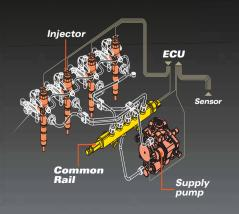





Kubota's CRS engine gives you the high torque you need to power through any tough task. The CRS electronically controls the timing and amount of fuel injection to lead to less engine noise and better fuel efficiency. In addition, the CRS helps reduce emissions and makes the U55-4 EPA Tier IV compliant.

# Common Rail System and Diesel Particulate Filter (DPF) Muffler

The Common Rail System (CRS) electronically controls the fuel injection timing and amount in stages rather than all at once for optimal combustion. The results are great efficiency, better fuel economy and less engine noise. Its combination with the Exhaust Gas Recirculation (EGR) and Diesel Particulate Filter (DPF) Muffler reduces emissions to make the U55-4 Tier IV compliant.





Set to redefine the entire 5-ton class, this Kubota compact excavator with a deluxe cab puts you in luxury and on top of almost any challenge.

# **Automatic regeneration system**

Kubota's original automatic regeneration system automatically burns accumulated particulate matter (soot) in the DPF muffler to keep the muffler clean for longer operation. For safety reasons, automatic regeneration can be turned off with the inhibit switch when the excavator is operating in areas that are close to material with potential for ignition.





### **Introducing ECO PLUS**

Kubota's original ECO PLUS prioritizes fuel economy, and supports the environment.

For tough digging applications, use Standard Mode and experience a 5% productivity improvement over the prior model on U55.

Activate Eco Mode with the flick of a switch for up to 9% fuel savings over Standard Mode on new U55.





**STANDARD MODE**  Improved Productivity Compared to Prior Model Focus on Lower Fuel Consumption

# DELUXE INTERIOR

On the U55-4, your comfort truly comes first. The luxurious cab features a wider entrance, generous legroom and a deluxe seat. The Roll-over Protective Structure (ROPS) and Falling Object Protection Structure (FOPS) maximize safety. Operability is greatly enhanced with more easy-to-use features than ever before.

#### 🚺 Deluxe Suspension Seat

Designed and engineered to fit better and to keep you working longer comfortably, Kubota's high-back suspension seat reduces strain and minimizes operator fatigue. It reclines to accommodate your individual posture, and offers weight compensation, firm and adjustable wrist support and retractable seat belts.

#### **B.** Wrist Rest

A thoughtfully designed wrist rest enhances operation and reduces operator fatigue.

#### C. Cup Holder

With the convenience of a bigger cup holder, you can quench your thirst and work longer without leaving the cab.Or store your cell phone. The charging point is located conveniently close by.

#### **D.** 2-speed Travel Switch

By placing the 2-speed travel switch on the dozer lever, dozing operations can be done faster and easier.



#### **E.** Air Conditioning

The overall air circulation in the cab has been improved, thanks to a stronger cooling/heating unit and the positioning of six vents around the operator to offer better all-round comfort.





# SUPERIOR PERFORMANCE

Combining the power for demanding jobs and the versatility to work in any condition, the Kubota U55-4 is ready to take on most challenges. It's designed with excellent stability to work with a variety of attachments. Versatility is greatly enhanced with precise oil flow control for auxiliary circuits. With upgraded digging and lifting power, smoother travel performance and

improved versatility, this Kubota truly has it all.



Save time and work more efficiently. With a simple movement of the dozer lever. the hydraulic angle blade can be angled to the right or left to push soil to the side as the machine moves forward, eliminating the need for repetitive repositioning at right angles when backfilling trenches.

#### **Float Position**

The float function is a standard feature on the U55-4\*. Ground finishing work can be completed quickly and simply without the need to adjust the dozer height. After backfilling, simply travel backwards along the covered ditch with the dozer in the float position.

\*Standard on both angle blade & standard blade models.

#### **Generous Approach Angle**

The angle blade boasts an approach angle of 28°, allowing the U55-4 to climb over obstacles with ease.

#### **Tight Spots**

The angle blade lets you work efficiently in confined spaces, alongside walls, and near busy roads. No wider than the tracks, it's also easy to transport between jobs.

#### **Easy Operation**

Blade operation has been enhanced for easier control. Up, down and float movements are made with a single lever, while left and right angle positioning is made by the rocker switch on top of the lever.

## **Hydraulic Dozer Control**

A hydraulic-type dozer control lever provides smooth and easy operation.

# Adjustable Maximum Oil Flow Control For Auxiliary Circuits 1 & 2

The maximum oil flow settings of both circuits are conveniently adjustable from the digital panel – no additional tools or complex manual adjusting procedures are necessary. You can even program up to five oil flow rates corresponding to specific attachments into memory on the digital panel.



### Variable Speed Fan Drive

The new variable speed cooling fan matches fan power to engine cooling requirements, resulting in greater fuel efficiency.





#### **Enhanced Digging Force**

The U55-4 delivers an impressive bucket digging force of 11,177 lbs. Its powerful and well-balanced arm and bucket allow the operator to dig faster and more efficiently even in the toughest conditions.

#### **Tight Tail Swing**

With its counterweight protruding a mere 2.5 inches, this tight tail swing model proves to be highly versatile when undertaking operations wherever space is confined.

#### **Increased Travel Speed**

Featuring increased maximum high and low travel speeds of 3.1 mph and 1.8 mph respectively, the U55-4 truly takes productivity to new heights.

#### **Increased Traction Force**

The traction, when operating in low speed, has been increased to 14,480 lbs. This helps ensure an efficient and productive day on the job.

#### **Thumb Bracket And Relief Valves**

The hydraulic thumb makes short work of a variety of loading and material handling jobs. The factory installed mount brackets and hydraulics significantly reduce the time needed to mount accessories.

#### **Load Sensing Hydraulic System**

Kubota's improved 3-pump load sensing hydraulic system ensures smoother operation, regardless of load size. It allows hydraulic oil to flow according to the specific range of the operator's lever motion. The result is greater fuel economy and smoother travelling.

#### **Auto Down-shift**

The auto down-shift system enables automatic travel shift from high to low depending on traction effort and terrain. This gives smoother simultaneous operations when dozing and turning.

## **One-sided Engine Maintenance**

Kubota has made routine maintenance extremely simple by consolidating primary engine components onto one side for easier access. Engine and other vital components can be inspected quickly and easily.

- A. DPF Muffler
- **B.** Alternator
- **C.** Water Separator
- Starter Motor



- **E.** Dual Element Air Cleaner



#### **Tool Box**

A large tool box is positioned within the side hood so necessary tools for small checkups are always within easy reach.



#### Refuelling

When refuelling, simply press the refuelling signal button to monitor the progress. The beeping signal accelerates as the fuel approaches full and thus avoiding spillage.



# MAINTENAN( SAFETY

Although your Kubota excavator is state-of-the-art, its maintenance doesn't get much easier. Thanks to the full-opening rear and right side hoods, engine, control valves and various components are accessible for easy inspection and repair.



# NEW DIGITAL PANEL



Following the excellence of Kubota's Intelligent Control System, the new digital panel puts even more information and convenience at the operator's fingertips. Featuring easier button operation, the user-friendly and wider digital panel is positioned to the front right corner of the operator for improved visibility. With easier access, simpler settings, easy-to-read indicators and alerts, you'll always be aware of the excavator's functioning status.

#### **Operation History Record**

Operation history is automatically recorded on the U55-4. You can trace back up to 90 days of the machine's usage dates by simply checking the built-in calendar.





Service Mode



**Operation History Record** 



**Warning Mode** 



Max. Oil Flow Setting (AUX1 and AUX2)

#### **Automatic regeneration mode**

Automatic regeneration system automatically burns off particulate matter (soot) that accumulates in the diesel particulate filter (DPF) muffler. The soot is burned provided the engine is operating at sufficient engine speed or under sufficient work load. If the engine speed or load is lower than the required level for regeneration, the indicator requests an increase in the engine speed to maintain regeneration and keep the accumulation level low and the DPF clean. When regeneration can no longer burn off enough soot, the instrument panel will indicate that the DPF requires cleaning. The minimum guaranteed life of the DPF muffler is 5 years or 3000 hours, whichever comes first.



# **Kubota Original Anti-theft System**

Your U55-4 is protected by Kubota's industry-leading anti-theft system. Only programmed keys will enable the engine to start up. Attempting to start with an un-programmed key will activate the alarm. Newly enhanced features include an alert to remind the operator to extract the key after operation, and an LED to alert potential thieves that the system is activated.





The red programming key programs the individual keys. The individual black keys start the engine.

# **U55-4 OPTIONS**

#### STANDARD EQUIPMENT

#### Safety system

Engine start safety system Travel motor with disc brake Swivel motor with disc brake Kubota original anti-theft system All hydraulic control

#### Working equipment

Auxiliary hydraulic circuits 1 and 2 2 working lights on cab and 1 light on the boom Dozer blade with float function Thumb bracket and relief valve

#### **Operator's Space**

ROPS/FOPS cab with A/C
Weight-adjustable full suspension seat
Retractable seat belt
Hydraulic pilot control levers with wrist rests
Travel levers with foot pedals
Two pattern selection system
Digital panel
12V power source
Cup holder
Horn

#### **Engine/Fuel system**

Double element air filter Auto idling system Water separator with drain cock

#### Undercarriage

Dozer blade with float 400mm rubber or steel track 1 × upper track roller 5 double-flange track rollers on each side 2-speed travel with auto down-shift

#### **Hydraulic system**

3-pump load sensing system
Pressure accumulator
Hydraulic pressure checking ports
Straight travel circuit
Third line hydraulic return
Adjustable maximum oil flow on auxiliary
hydraulic circuits 1 and 2
Auxiliary circuit operation on control levers

#### **Others**

Tool box Grease gun holder

#### **OPTIONAL EQUIPMENT**

Beacon lights 21.6" (550mm) wide steel track, std. blade only Angle blade with float function and BOE Travel alarm Spark arrest muffler

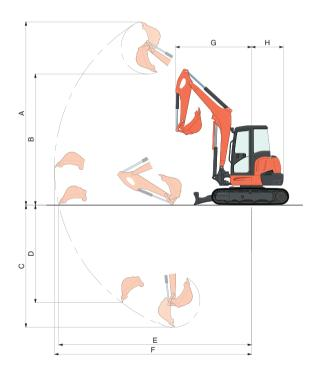
#### **WORKING RANGE**

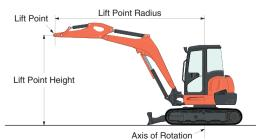
Model				U55-4	
Α	Max. digging height		ft. in. (mm)	18'3.7" (5580)	
В	Max. dumping height		ft. in. (mm)	13'2.3" (4020)	
С	Max. digging depth		ft. in. (mm)	11'10.3" (3615)	
D	Max. vertical digging	depth	ft. in. (mm)	4'11.6" (1515)	
Ε	Max. digging radius a	t ground	ft. in. (mm)	19'6.1" (5945)	
F	Max. digging radius		ft. in. (mm)	19'11.4" (6080)	
_	Min turning radius	W/O swing	ft. in. (mm)	8'0.8" (2460)	
G	Min. turning radius	W swing	ft. in. (mm)	6'9.9" (2080)	
Н	Min. tail turning radius	3	ft. in. (mm)	3'5.1" (1045)	

#### LIFTING CAPACITY

#### Canopy rubber

РО	FT INT	LIFTING CAPACITY OVER-FRONT BLADE DOWN unit=1000 lbs			LIFTING CAPACITY OVER-SIDE unit=1000 lbs		
HEIGHT (ft)		LIFT POINT RADIUS (ft)			LIFT POINT RADIUS (ft)		
		12	16	MAX	12	16	MAX
	10	2.62	-	-	2.07	-	-
	8	2.92	2.51	2.33	2.01	1.27	1.19
	4	3.70	2.70	2.47	1.85	1.22	1.09
GL	0	4.07	2.75	2.57	1.74	1.18	1.11






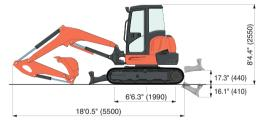
#### **SPECIFICATIONS**

Model			U55-4	U55-4 Angle Blade		
Type of ROPS/	FOPS		Canopy / Cab			
Type of tracks			Rubber / Wide Steel	Rubber / Steel		
	Model			V2607-CR-E4		
Engino	Output (SAE J1995 gross)		HP (kW) / rpm	49.5 (36.9) / 2200		
Engine	Output (SAE J1349 net)		HP (kW) / rpm	47.1 (35.1) / 2200		
	Displacement		cu. in. (cc)	159.6 (2615)		
	Overall length		ft. in. (mm)	18'0.5" (5500)		
Dimensions	Overall height		ft. in. (mm)	8'4.4" (2550)		
Diffictions	Overall width		ft. in. (mm)	6'5.2" (1960)		
	Min. ground clearance		ft. in. (mm)	1'0.2"	(310)	
Lludraulia	Pump capacity		GPM (ℓ/min)	14.8 (56.1) Variable × 2 / 9.8 (37.0) Gear × 1		
Hydraulic system	Auxiliary hydraulic flow	AUX1 / AUX2	GPM (ℓ/min)	19.8 (75)	9.8 (37)	
System	Max. breakout force	Bucket / Arm	lbf. (kgf)	11177 (5070) /	6261 (2840)	
	Travel speed	Low / High	mph (km/h)	1.8 / 3.1 (2	(2.8 / 4.9)	
	Max. traction force	Low speed	lbf. (kgf)	14480 (6567)		
	Tumbler distance		ft. in. (mm)	6'6.3" (1990)		
Drive system	Crawler length		ft. in. (mm)	8'2.4" (	2500)	
	Shoe width	Rubber / Steel	in. (mm)	1'3.7"	(400)	
	Ground contact pressure	Rubber	psi (kgf/cm <sup>2</sup> )	4.48 (0.315)	4.64 (0.326)	
		Steel	psi (kgf/cm <sup>2</sup> )	-	4.72 (0.332)	
	p.ocou.c	Wide Steel	psi (kgf/cm <sup>2</sup> )	3.43 (0.241)	-	
Swing system	Unit swing speed		rpm	9.3		
owing system	Boom swing angle	Left / Right	degree	70 / 55		
	Dimensions	Width	ft. in. (mm)	6'5.2" (1960)		
	Difficitions	Height	ft. in. (mm)	1'4.1" (410)	1'4.7" (425)	
Blade	Max. lift above ground		in. (mm)	17.3" (440)	20.0" (510)	
	Max. drop below ground		in. (mm)	16.1" (410)	18.3" (465)	
	Angle	Left / Right	degree	-	25	
` `	eservoir / System)		11.9 (45) / 20.9 (79)			
Fuel reservoir			gal (ℓ)	18.0	· /	
Operating weight Rubber			lbs. (kg)	12115 (5494)	12535 (5685)	
(Including opera	tor's weight @ 175 lbs.)	Steel	lbs. (kg)	12776 (5795)	12755 (5785)	

The company reserves the right to change the above specifications without notice. This brochure is for descriptive purposes only. Please contact your local Kubota dealer for warranty infomation. For your safety, Kubota strongly recommends the use of a Rollover Protective Structure (ROPS) and seat belt for almost all applications.

#### **DIMENSIONS**





Unit: ft. in. (mm)

©2013 Kubota Corporation



#### KUBOTA CANADA LTD.

Head Office:

5900 14th Avenue, Markham, Ontario L3S 4K4 TEL: (905) 294-7477 FAX: (905) 294-6651

Visit our web site at: www.kubota.ca

